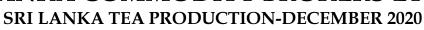


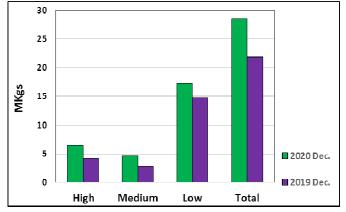
LANKA COMMODITY BROKERS LTD

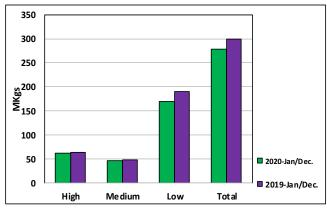




Sri Lanka Tea Production - December 2020 vs. 2019 (In Kgs)

	2020-	2019-	+/-	%	Jan/Dec	Jan/Dec	+/-	0/0
	December	December	- //-	70	2020	2019	- //-	70
High	6,508,352	4,270,633	2,237,719	52.40	62,202,239	63,046,708	(844,469)	(1.34)
Medium	4,664,323	2,838,194	1,826,130	64.34	46,553,931	47,172,071	(618,140)	(1.31)
<u>Low</u>	<u>17,331,775</u>	14,784,992	<u>2,546,784</u>	<u>17.23</u>	<u>169,733,115</u>	<u>189,901,891</u>	(20,168,776)	<u>(10.62)</u>
Total	<u>28,504,451</u>	<u>21,893,818</u>	6,610,632	<u>30.19</u>	<u>278,489,286</u>	<u>300,120,670</u>	(21,631,384)	<u>(7.21)</u>





During the period January to December 2020 the larger crop harvests have been from the following regions.

1	Ratnapura	47,722,223.00	11	Kelani Valley	7,310,799.00
2	Galle	37,495,380.00	12	Kegalle	6,439,832.00
3	Kalutara	18,443,175.00	13	Pussellawa/Hewaheta	5,985,574.00
4	Gampola/Nawalapitiya/Dolosbage	17,559,177.00	14	Morawake	5,620,667.00
5	Deniyaya	12,886,126.00	15	Bogawantalawa	5,601,962.00
6	Matara	11,910,503.00	16	Upcot/Maskeliya	5,049,048.00
7	Demodara/Haliella/Badulla	9,543,215.00	17	Balangoda	4,977,985.00
8	Nanuoya/Lindula/Talawakelle	8,032,752.00	18	Kadugannawa	4,642,927.00
9	Balangoda/Rakwana	8,027,660.00	19	Agarapathana	4,536,186.00
10	Hatton/Dickoya	7,844,983.00	20	Patana/Kotagala	4,475,252.00

January 19, 2021

JRA: sr